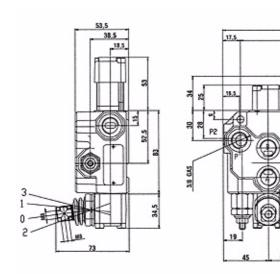


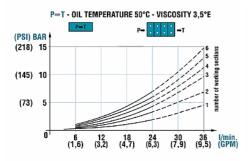
BM35

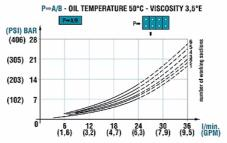
TECHNICAL CHARACTERISTICS

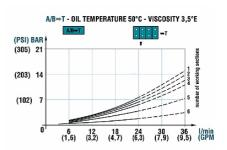




X= SPOOL CONTROL 2-3 XX= SPOOL CONTROL 16







NUMBER OF SECTIONS	L	ı	Kg
BM 35/ 1	81,5	50	1,8
BM 35/ 2	111,5	80	2,7
BM 35/ 3	141,5	110	3,8
BM 35/ 4	171,5	140	4,6
BM 35/ 5	201,5	170	5,4
BM 35/ 6	231,5	20	6,2

TECHNICAL CHARACTERISTICS			
NOMINAL FLOW	25 l/min	6,6 GPM	
MAX FLOW	35 l/min	9,2 GPM	
NOMINAL PRESSURE	280 bar	4000 PSI	
MAX PRESSURE ON PORTS	320 bar	4400 PSI	
MAX PRESSURE IN TANK-LINE	80 bar	1100 PSI	

BM 35

STANDARD THREADS

	A - B	Р	Т	P2	T2
G (BSP)	3/8"	3/8"	3/8"	3/8"	3/8"
F (UNF)	3/4" - 16	3/4" - 16	3/4" - 16	3/4" - 16	3/4" - 16

SPOOL TYPE

■ TYPE A	4-WAY / 3-POSITION SPOOL. Provides control of double-acting cylinders or birotational hydraulic motors where free-wheeling is not required. Work ports are blocked in neutral position, and the oil goes through the open center passage to the next spool of a multi-spool valve or the power beyond of single spool valve. This is the most popular spool option.	COD. 560075
■ TYPE B	4-WAY / 3-POSITION SPOOL. Provides control of single-acting cylinders or start and stopof unidirectional hydraulic motors where free-wheeling of motors is not required. The work ports is blocked in neutral position, and the oil goes through the open center passage to the next spool of a multi-spool valve or the power beyond of single spool valve. The B-part is plugged for this option.	COD. 560076
■ TYPE D	4-WAY / 3-POSITION SPOOL OPEN CENTER MOTOR SPOOL. Provides for control of double-acting cylinders or birotational hydraulic motors. Free flow spool allows a cylinder to drift or a motor to coast when the valve spool is in neutral position. Work ports are open to the tank port when the spool is in neutral. In neutral the oil goes through the open center passage to the next spool of a multi-spool valve or the power beyond of single spool valve.	COD. 560078
■ TYPE K	4-WAY / 4-POSITION OPEN CENTER FLOAT SPOOL. This spool is the same as the 4-way, 3-position spool, whit the addition of a fourth "Float position". This spool is spring-centered to neutral from the "A" or "B" work port power position. The fourth position is the detented "Float" position which allows cylinder to float or a motor to free wheel.	COD. 560081

SPOOL CONTROL

<u> </u>			
1 0 2	SPOOL CONTROL 1	3 POSITION SPRING CENTER TO NEUTRAL. This option has position and a spring that returns the spool to neutral when the handle is released.	COD. 802049
1 0 2	SPOOL CONTROL 2	3 POSITION SPRING CENTERED IN POSITION 2. This option detent in position 1 and spring returns to neutral from position 2.	COD. 802051
1 0 2	SPOOL CONTROL 8	3 POSITION DETENT. This option provides three detented position. The spool will remain in any of the three position in which it is manually placed.	COD. 802050
1 0	SPOOL CONTROL 9	2 POSITION DETENT. This option provides two detented positions. The spool will remain in either of the two positions in which it is manually placed.	COD. 802085
0 2 −	SPOOL CONTROL 10	2 POSITION DETENT. This option provides two detented positions. The spool will remain in either of the two positions in which it is manually placed.	COD. 802086
3 1 0 2	SPOOL CONTROL 16	4 POSITION DETENT IN POSITION 3. This option provides for spring center to neutral from either work position. It also provides a 4 th position, float detent. The float detent is reached by pulling the spool out as far as it will go. In the float position both work ports are open to return. This allows a cylinder to drift or float. This option is available only whit spool option K.	COD. 802061

ACTUATORS

MANUAL MO	Manual lever control for manual operation. Features 2 angles 90° – 180°.	COD. 801017
MANUAL WITHOUT LEVER MW	Manual control without the lever handle.	COD. 801025
SAFETY MANUAL LEVER MX	Manual control lever with safety system. This actuators allows the operation of the lever only after the lock system is enabled.	COD. 801174
JOYSTICK JS	The joystick will operate two spool with lever handle. Two spool can be operated independently or simultaneously.	COD. 801143

RELIEF VALVE

RELIEF VALVE			
		Pressare range 10 ÷ 90 bar Standard relief setting 70 bar	
3	RELIEF VALVE X	Low pressure adjustable back spring relief valve. The pressure rating is based up on a pre-set flow of 8 l/min.	COD. 803092
		Pressare range 100 ÷ 250 bar Standard relief setting 140 bar	
3	RELIEF VALVE U	High pressure adjustable back spring relief valve. The pressure rating is based up on a pre-set flow of 8 l/min.	COD. 803094
		Pressare range 150 ÷ 300 bar Standard relief setting 200 bar	
3	RELIEF VALVE K	High pressure adjustable back spring relief valve. The pressure rating is based up on a pre-set flow of 8 l/min.	COD. 803091
	■ RELIEF VALVE PLUG RVP	This option provides for no built in relief valve. This option can be used with closed center system where a relief is not required.	COD. 832018
	■ PLUMBING KIT PB	This feature prevents a user from altering the factory pre-set relief valve. Relief valve lock.	COD. 560423
	■ KIT VNR	The load check feature is standard on all BLB monoblock valves. Each valve has only one load check. The load check will prevent the fall of a cylinder as the spool is shifted. It also prevent the backflow of oil from the work port to the inlet.	COD. 560161

OUTLET PLUGS

CARRY OVER CO	Plug CO 3/8" GAS	COD. 832019
CARRY OVER CO	Plug CO 3/4" – 16 UNF	COD. 832032
CLOSED CENTER PLUG CCP	Plug CCP 3/8" GAS	COD. 832017
CLOSED CENTER PLUG CCP	Plug CCP 3/4" – 16 UNF	COD. 832033

